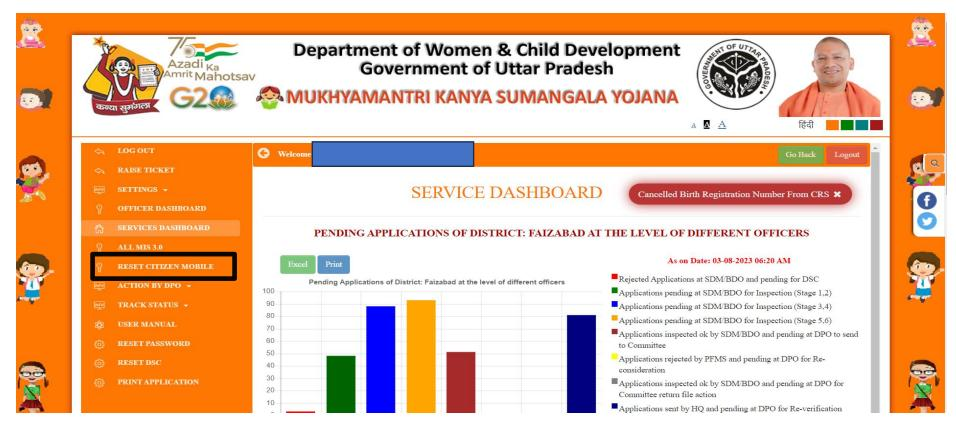
DPO Changing Applicant Mobile Number

Step 1: DPO Login in MKSY Portal.

Step 2: Click on the "Reset Citizen Mobile" Menu.



Step 3: Search for

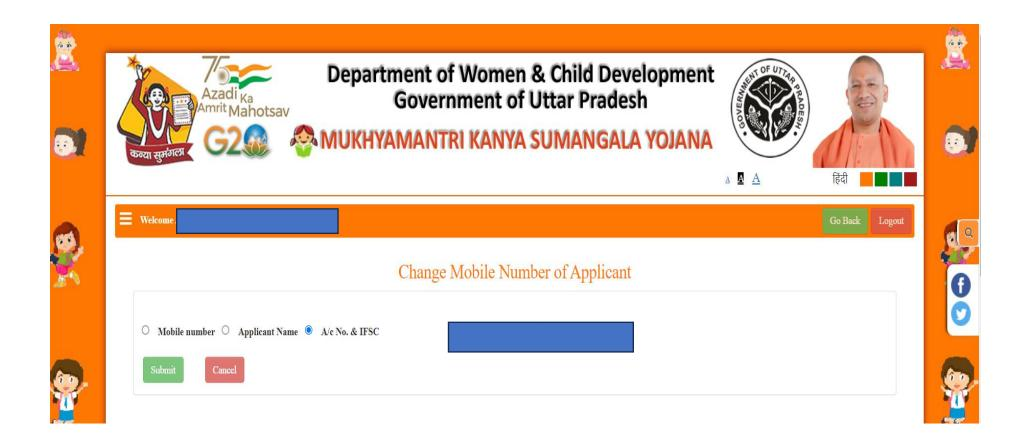
1. Mobile Number or

2. Applicant Name or

3. Bank Account and IFSC Code

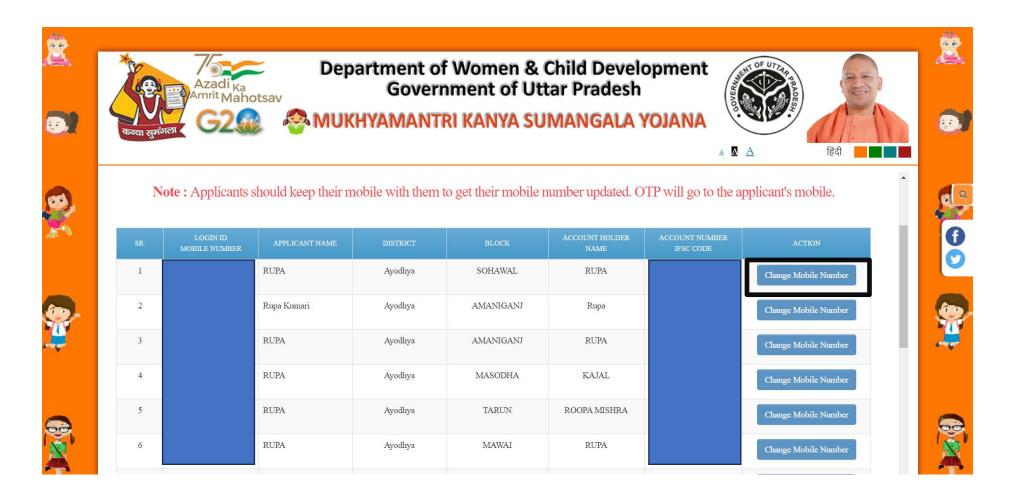
<u>)</u>	Department of Women & Child Development Government of Uttar Pradesh COLORING MUKHYAMANTRI KANYA SUMANGALA YOJANA A D A RT	
	Welcome A Go Back Logout Go Back Logout Change Mobile Number of Applicant	
*	Mobile number O Applicant Name O A/c No. & IFSC Submit Cancel	





Step 4: Applicant List Display

• In the applicant's details, locate the option for "Change Mobile Number. "Click on "Change Mobile Number.



Step 6: Enter the New Mobile Number and Send OTP

• Input the new mobile number for the applicant. Click on the "Send OTP" option. If the OTP is not received, click "Resend OTP."

Ê.	X.	Azadi _{Ka}		lobile Numbe	r Change Fo	rm	× It	UT OF UTTAN PRO	
61	कन्या सुमंग	G2.	App	plicant Name : Ru bile Number : Mobile		Mobile : Enter C: Send			
R	Subm	it Cancel			3			As On : 09-11-2023 03:00 AN applicant's mobile.	
6 .									6
Ĩ	1		Rupa devi	Ayodhya	TARUN	Rupa Devi			L L
	2		RUPA	Ayodhya	MAYA BAZAR	RUPA			
	3		rupa devi		MAYA BAZAR	RUPA DEVI			
	4		RUPA DEVI	Ayodhya	SOHAWAL	RUPA DEVI		Change Mobile Number	X

Step 7: Enter the OTP Number

• Check your SMS for the received OTP number. Enter the OTP number in the provided OTP text box.

Xe	Azadi _{Ka}		Aobile Numb	er Change For	m	×		
कन्या सुर	G2		pplicant Name :	Old M	/Iobile :	A (3!		
			Success! OTP has been sen	t on your Mobile Number.		× A		
		М	Tobile Number : 800	0000000	Saint	59)45 AJTP		
		SI	MS OTP :	MS OTP			As On : 09-11-2023 03:00 AM	
1	Note : Applicants	should keep th	3		Verify & S			
F SR	Note : Applicants	should keep the	DISTRICT	BLOCK	ACCOUNT HOLDER NAME			
SR. 1				0	ACCOUNT HOLDER	ACCOUNT NUMBER		
N SR 1 2			DISTRICT	BLOCK	ACCOUNT HOLDER NAME	ACCOUNT NUMBER		
SR. 1		APPLICANT NAME RUPA	DISTRICT Ayodhya	BLOCK MASODHA	ACCOUNT HOLDER NAME KAJAL	ACCOUNT NUMBER		

Step 8: Verify and Submit

 Review the entered information and ensure its accuracy. Click on the "Verify and Submit" button.

Xe	Azadi _{Ka}		Iobile Numb	er Change Fo	orm	×	
केव्या सुम	G2		plicant Name :	Rupa devi Ole	d Mobile :		
			Success! OTP has been se	nt on your Mobile Number.		×	A हिंदी
		Mo	obile Number :			al dide (FTP)	
			IS OTP :	688930	Verify &	è Submit	As On : 09-11-2023 03:00 AM
N	ote : Applicants		IS OTP :	688930	Verify &		As On : 09-11-2023 03:00 AM e applicant's mobile.
N sr.	ote : Applicants		IS OTP :	688930 BLOCK	Verify & ACCOUNT HOLDER NAME		
N SR. 1		should keep the.			ACCOUNT HOLDER	ACCOUNT NUMBER	
		should keep the,	DISTRICT	BLOCK	ACCOUNT HOLDER NAME	ACCOUNT NUMBER	
SR. 1		should keep the.	DISTRIGT Ayodhya	BLOCK TARUN	ACCOUNT HOLDER NAME Rupa Devi	ACCOUNT NUMBER	

Step 9: Success Message Popup

• Success message confirmation popup appears which ensure that the process has been completed successfully.

